$$3x - 6y = 12$$

$$3x - ley = 12$$

$$X = 0$$
 0 $(0, -2)$
 $-6y = 12$
 $-6y = 12$

$$3x - 6y = 12$$

$$-3x - 3x$$

$$-6y = -3x + 12$$

$$-6y = -6y = -6$$

$$y = \frac{1}{2} \times (-2)$$

$$slope = \frac{1}{2} = \frac{vpl}{z \text{ right}}$$

$$y=0$$

 $3x-6y=12$
 $(4,0) \frac{3x}{3}=\frac{12}{3} x=9$

Find the linear equation for a line parallel to
$$3x-6y=12$$
 that goes through the point $(1,2)$

$$3x - ly = 12$$

 $-3x$
 $- ly = -3x + 12$
 $- ly = -3x + 12$
 $y = \frac{1}{2}x - 2$
 $5 | ope = \frac{1}{2}$

parallel lines have same slope

$$M = \frac{1}{2}$$

$$y = M \times + b$$

$$\lambda = (\frac{1}{2})(1) + b$$

$$\lambda = (\frac{1}{2})(1) + b$$

$$\lambda = \frac{1}{2} \times + \frac{3}{2}$$

$$\lambda = \frac{1}{2} \times + \frac{3}{2}$$

$$\lambda = \frac{1}{2} \times + \frac{3}{2}$$

Determine the linear equation for a line perpendicular to y = -3/4 x + 8 that goes through the point (6,-9) perpendicular lines Given slope: - 3 opposite inverse $y = (-\frac{3}{4})x + 8$ $-\frac{3}{4} \rightarrow \left(\frac{3}{4}\right) - \left(\frac{4}{3}\right)$ y =(mx+b m=4 (6,-9) J=WX+p y=mx+b -9=(4)(6)+1 y= 4x-17

Geometry Chapter 3 Pre-Test

1.) (2 pts each, 10 pts total) Use the following illustration to define the relationship between each of the angles listed. Please include both the type of angles and whether they are congruent, supplemental, or complementary.

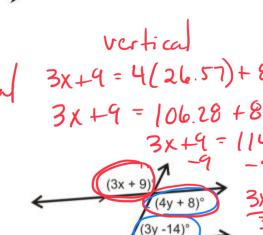
- (10 pts) Find the value of x and y.

same-side interior

$$7y + 8 - 14 = 180$$

a) $\angle 1 = [15]$

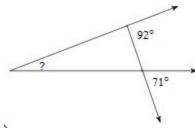
- c) ∠3 > 148
- d) ∠4 = 32



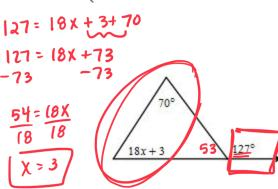
3.) (2.5 pts each, 10 pts total) Find the angle measure of each of the indicated angles.

Alternate interior Vertical AH. intrior Interior Sum of same-side ×3- 148

- 4.) (5 pts each, 10 pts total) Use the properties of triangles to find the missing angles and/or variables.
 - a) Find "?"



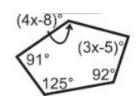
b) Find x



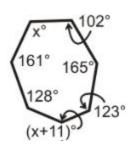
- 5.) (5 pts each, 15 pts total) Answer each of the following using your understanding of polygons.
 - a) What is the total interior angle measure of a 15-sided regular polygon? What is the measure of each angle within the 15-sided regular polygon?

$$\frac{180(n-1)}{n}$$
 $\frac{180(15-2)}{15}$

b) Find x.



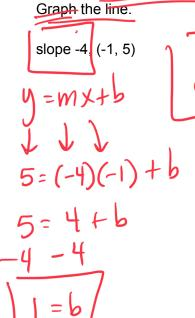
c) Find x.

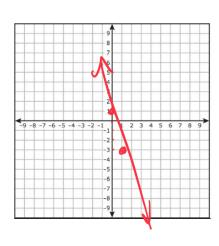


6.) (5 pts each, 10 pts total) Find the slope of each of the following sets of ordered pairs.

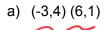
$$M = \frac{y_2 - y_1}{x_2 - x_1} = \frac{-5 - 3}{7 - 5} = \frac{-8}{2} = \frac{-4}{2}$$

7.) (5 pts) Write an equation for the line with the given slope that contains the given point.

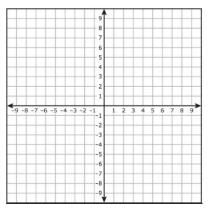




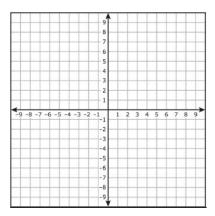
8.) (5 pts each, 10 pts total) Write the equation for the line containing the given points in both point-slope and slope-intercept forms. Graph each line.



Find slope then equation y=mx+b

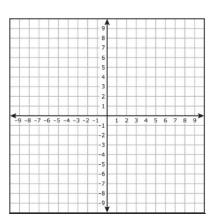


b) (7,-2) (-1, 2)

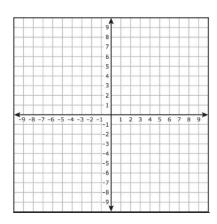


9.) (5 pts each, 10 pts total) Graph each line.

a)
$$2x - 4y = 12$$



b)
$$y = \frac{-3}{4}x - 2$$



- 10.) (5pts each, 10 pts total) Write the specified equation.
 - a) Write an equation for the line perpendicular to the line $y = \frac{3}{2}x + 5$ that contains the point (-6,3).

b) Write an equation for the line parallel to the line 12x + 3y = 6 that contains the point (1,-2).